Tuberculosis surveillance and monitoring in Europe 2018.





2016 data

Austria

Total population at 22 September 2017 by EUROSTAT: 8690076

Tuberculosis case notifications, 2016

Total number of cases	634	
Notification rate per 100 000	7.3	
New* & relapses	619	
New* & relapses notification rate per 100 000	7.1	
Pulmonary	483	(76.1%)
of which microscopy-positive	178	(36.9%)
of which laboratory confirmed	384	(79.5%)
Laboratory-confirmed TB cases	489	(77.0%)
Mean age of new native TB cases	57.3 years	
Mean age of new foreign TB cases	33.5 years	
Foreign origin of all TB cases	424	(66.8%)
New (not previously treated)	449	(70.7%)

^{*} Cases with unknown previous treatment included in new cases.

Drug resistance surveillance & TB-HIV co-infection, 2016

Completeness of DRS data*	Yes	
Completeness of HIV data**	-	
Case-linked data reporting	Yes	
Cases with DST results	473	(96.7%)
Estimated RR-TB among notified pulmonary cases N, (best–low–high)	16-6-26	
Pulmonary MDR TB cases notified	14	(3.7%)
of which XDR TB cases	2	(14.3%)
Notified MDR TB	16	(3.4%)
of which XDR TB cases	2	(12.5%)
TB cases tested for HIV	-	-
HIV-positive TB cases	-	-
of these on antiretroviral therapy	-	-

^{*} National coverage 100% or culturing 90%, C+/All TB cases 50%, DST done for C+75%, EQA 95%.

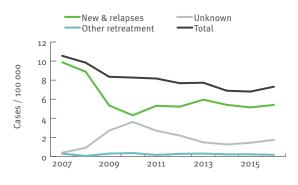
** More than 50% of TB cases with reported HIV status.

Treatment outcome monitoring

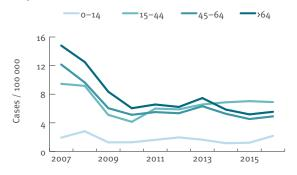
Geographical coverage	Na	tional		
Outcome cohort	New culture positive pulmonary TB cases notified in 2015*		All MDR TB cases notified in 2014**	
Case-linked data reporting	,	res .		
Cases notified	267		20	
Success	187	(70.0%)	13	(65.0%)
Died	17	(6.4%)	0	(0.0%)
Failed	0	(0.0%)	0	(0.0%)
Lost to follow-up	2	(0.7%)	1	(5.0%)
Still on treatment	27	(10.1%)	1	(5.0%)
Not evaluated	34	(12.7%)	5	(25.0%)

^{*} Treatment outcome as presented is treatment outcome after 12 months.

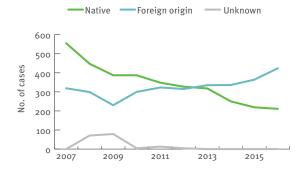
Tuberculosis notification rates by treatment history, 2007-2016



New and relapsed TB cases - notification rates by age group, 2007-2016



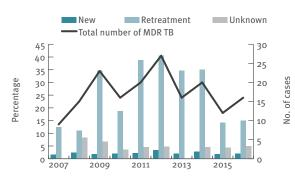
Tuberculosis cases by geographical origin, 2007-2016



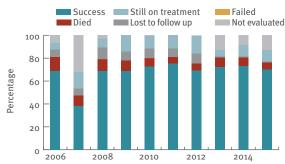
TB-HIV co-infection, 2007-2016

Data not available

MDR TB cases by previous treatment history, 2007–2016



Treatment outcome, new culture-confirmed pulmonary TB cases, 2006-2015



Source: European Centre for Disease Prevention and Control/WHO Regional Office for Europe. Tuberculosis surveillance and monitoring in Europe 2018 – 2016 data. Stockholm: ECDC; 2018

^{**} Treatment outcome as presented is treatment outcome after 24 months.